BEALE STREET AUDIOM

Beale Street Audio

Why Beale Street Audio?

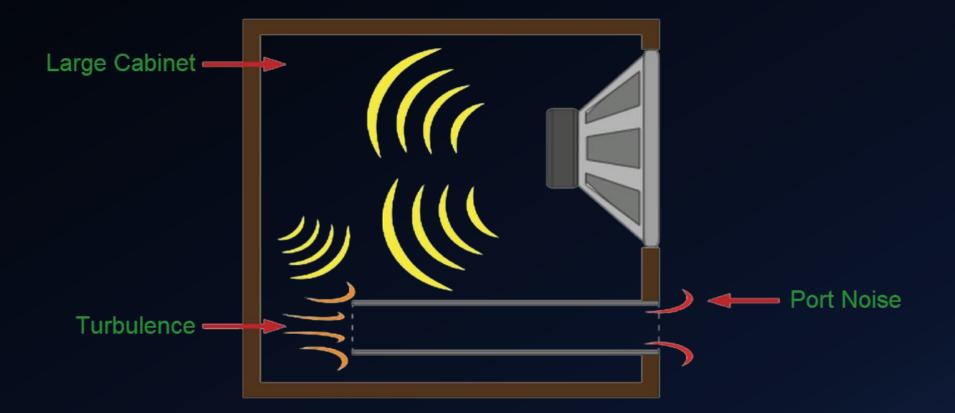
- Does the world need another speaker?
 - A different speaker, a different technology
 - Built-in cabinet
- Sonic Vortex
 - Sound Reinvented.
 - Twisted Ported Transmission
 - Provides deep, rich bass





Creating Bass

- Ports utilized in speaker cabinets to increase bass
- Bigger cabinet = shorter port
- Smaller cabinet = longer port needed





Creating Bass

BEALE STREET AUDIO Get Reale. Get Beale."

- Ports utilized in speaker cabinets to increase bass
- Bigger cabinet = shorter port
- Smaller cabinet = longer port needed



Sonic Vortex

- Allows for a smaller cabinet
- Long ports compressed by coiling
- 6 ports
- Rapid Airflow
- 160 degree sound dispersion

Vortex continues through twisting port design

Sonic Vortex





The Problem with Architectural Speakers


- No backbox
- Different air space in walls and ceilings
- Inconsistent sound
- Sound resonates to other rooms





Have Sound Go Where It's Intended

- Bookshelf speaker in the wall or ceiling
- Sound consistency no matter where installed
- No sound radiation








Better, More Better, and Better than their Best

- B = Better
- MB = More Better
- BB = Better than their Best










B = Better


- Smooth sound, great value
- Polypropylene Woofer
- Silk Dome Tweeter
- Available in:
 - In Ceiling 6.5in and 8in
 - Straight and angled
 - Dual Voice Coil



BEALE STREET AUDIO Get Reale. Get Beale."


MB = More Better

- Broader sound, deeper bass
- Fluted Injected Polypropylene Woofer
- Aluminum Tweeter
- Available in:
 - In Ceiling 4in, 6.5in, and 8in
 - In Wall 4in, LCR, and pancake
 - Straight and angled



BB = Better than their Best

- More detail and power handling
- Carbon Fiber Woofer
- Titanium Tweeter
- Available in:
 - In Ceiling 4in, 6.5in, and 8in
 - Pancake and LCR
 - Straight and angled





Pancake Speakers

- Ultra shallow depth for in wall applications
 - Less than 3in depth
- Available in:
 - LCR (dual 4in) and 4in
 - MB and BB







Dual Voice Coil In Ceiling

- Stereo sound in one speaker
- Unique single tweeter DVC design
- Part # IC6DVC-B



BEALE STREET AUDIO Get Reale. Get Beale."

In Ceiling Subwoofers

- Small footprint, huge bass
- Kevlar Woofer
- Available in:
 - 6.5in (ICS6-MB)
 - 8in (ICS8-MB)



70/100V Speakers

- Commercial grade applications
- Fluted Injected Polypropylene Woofer
- Aluminum Tweeter
- 25/70/100 Volt switchable
- Available in:
 - 4in, 6.5in, and 8in
 - Pancake 4in





BS Series

- Contractor series
- Entry level and Price Point
- Polypropylene Woofer
- Silk Dome Tweeter
- Butyl Rubber Surround
- Bezel-less magnetic grill
- Available in:
 - 6.5in
- Part # BS650





2.1ch Amplifier

- 2 x 50 watt
- High efficiency Class D
- Digital and Analog in
- IOS/Android app for control w/ Bluetooth module
- Sub out
- Part # D2.1





Bluetooth Programming Module

- Connects to D2.1
- Allows Bluetooth connectivity
- IR receiver
- Allows programming of any IR remote to D2.1
- Part # DBT-TAYLOR





Subwoofer Amplifier

- 1 x 100 watt
- 4 Ohm stable
- Part # A100







Volume Controls

- Rotary and Slider
- Impedance matching
- Military grade components
- Peak RMS 350W/ch
- Continuous RMS 105W/ch
- Frequency Response
 - DC to 500kHz +/- 0.1dB
- White and Almond
- Part #s VCRI and VCSI








EZ Bracket

- One bracket fits all
- Adjustable to speaker size
- Easy to use guide
- No need to carry multiple sizes
- 2 pack or 24 pack
- Part #s EZIC-2 and EZIC-24



The End.

Q&A



Get Reale. Get Beale."

