

# CBS(B)

## Inclined Ceiling Mount Bracket for Dome Camera





- Aluminum Allow Material with Surface Spray Treatment
- Waterproof Design
- Black-Finish Model Available (CBSB)

### **Specifications**

	CBS	CBSB
Appearance	Hikvision white	Hikvision black
	Aluminum Alloy	
	Ø137 mm × 53.4 x 164.8 mm (Ø5.39" x 2.10" x 6.49")	
Weight	515 g (1.14 lbs)	

**NOTES:** Install the mount on a flat wall.

Waterproof rubber is required for outdoor

installation.

The wall must be capable of supporting over three times as much as the total weight of the

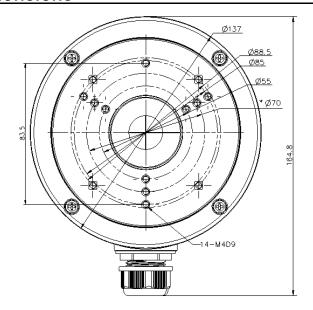
camera and mount.

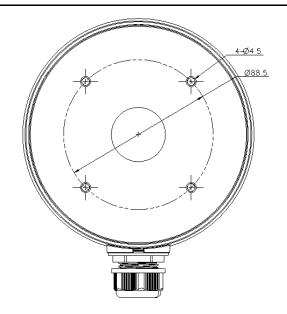
Maximum load capacity of the mount is 4.5 kg.


#### Order Model

CBS CBSB

#### **Dimensions**







Units: mm

