DESCRIPTION

The Halo LA56 LED Adjustable Downlight series are adjustable LED Modules for 5" or 6" aperture recessed downlights. The LA56 gimbals feature adjustment of 35-degree tilt and up to 360-degree rotation. The lens provides uniform illumination and wet location listing. Precision construction makes any housing AIR-TITE for added savings and code compliance.

Catalog #	Туре
Project	
Comments	Date
Prepared by	

SPECIFICATION FEATURES

Module - Trim

- Module construction includes LED Array, heat sink, reflector, lens, baffle and trim ring.
- · Heat sink designed to conduct heat away from the LED Array, keeping the junction temperatures below specified maximums, even when installed in insulated ceiling environments

Lens

- · Regressed lens
- Impact-resistant polycarbonate
- · Diffusing for even illumination

LED Array

- Mid power LED array provides a uniform source with high efficiency and no pixilation.
- 90 CRI minimum, R9 greater than 50
- Color accuracy within 3 SDCM provide color accuracy and uniformity.
- Color Temperatures (CCT) available in 2700K, 3000K, 3500K, 4000K, or 5000K

Optical Assembly

- · Regressed lens
- · Impact-resistant polycarbonate
- · Diffuse for even illumination

Driver

- Integral 120V 60 Hz constant current
 UL Certified driver provides noise free operation
- Continuous, flicker-free dimming from 100% to 10%.
- · Inline electrical quick connect and E26 adapter (provided) provides mains connections
- · Consult instruction sheets for more information

Retention

Torsion springs are pre-installed and adjust to fit 5" or 6" compatible housings

Gaskets

Closed cell gaskets achieve restrictive airflow requirements without additional caulking

Compliance

- Wet and Damp location listed.
- Airtight certified per ASTM-E283
- Suitable for use in clothes closets when installed in accordance with the NEC 410.16 spacing requirements
- EMI/RFI emissions per FCC 47CFR Part 15 consumer limits
- Contains no mercury or lead and RoHS compliant
- Photometric testing in accordance with IES LM-79-08
- Lumen maintenance projections in accordance with IES LM-80-08 and TM-21-11
- Can be used for State of California Title 24 high efficacy luminaire compliance. Complies with Title 24 JA8-2016-E.
- Can be used International Energy Conservation Coe (IECC) and Washington State Energy Code high efficiency luminaire compliance.
- ENERGY STAR® listed, reference database for current listings

Warranty

· Five year limited warranty, consult website for details www.cooperlighting.com



LA56

5 and 6-inch **All-Purpose LED Adjustable Downlight**

600 Series

For use in insulated ceiling and non-insulated ceiling rated housings

> **High-efficacy LED** with integral driver - dimmable









Refer to ENERGY STAR® Certified Products List.
Can be used to comply with California Title 24 High Efficacy requirements.

Certified to California Appliance Efficiency Database under JA8 *5000K is not covered under T24.

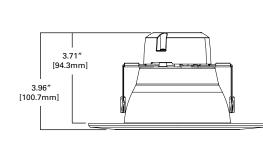


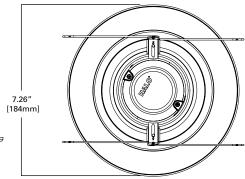












ENERGY DATA

Lumens	600 Series			
Input Voltage	120V			
Input Current	74 (mA)			
Input Power	8.6 (W)			
Inrush (A)	1.1			
THD: ≤ 20%				
PF: ≥ 0.90				
T Ambient -30 - +40°C				
Sound Rating ≤ 22dba				

ORDERING INFORMATION

SAMPLE NUMBER: LA56069301EWH

A complete luminaire consists of a housing and LED module, order separately

Models	Lumens	CRI / CCT	Driver	Finish
LA56 = 5-Inch/6-Inch LED Adjustable Gimbal	06 =600 lumen (nominal)	927=90 CRI, 2700K 930=90 CRI, 3000K 935=90 CRI, 3500K 940=90 CRI, 4000K 950=90 CRI, 5000K	1E= 120V 60Hz leading or trailing edge phase cut 10% dimming	WH= matte white baffle

Halo LED 5-inch

H550ICAT= 5" LED, Insulated Ceiling, Air-Tite, New Construction Housing H550RICAT= 5" LED, Insulated Ceiling, Air-Tite, Remodel Housing E550ICAT= 5" LED, Insulated Ceiling, Air-Tite, New Construction Housing E550RICAT= 5" LED, Insulated Ceiling, Air-Tite, Remodel Housing

Halo LED 6-inch

H750ICAT= 6" LED, Insulated Ceiling, Air-Tite, New Construction Housing
H750RICAT= 6" LED, Insulated Ceiling, Air-Tite, Remodel Housing
H750T= 6" LED, Non-IC, Air-Tite, New Construction Housing

H750TCP= 6" LED, Non-IC, New Construction/Remodel Chicago Plenum Housing

H2750ICAT= 6" LED, Shallow, Insulated Ceiling, Air-Tite, New Construction (use with 691X, 694X, 696X trims only)

H2750RICAT = 6" LED, Shallow, Insulated Ceiling, Air-Tite, Remodel (use with 691X, 694X, 696X

E750ICAT= 6" LED, Insulated Ceiling, Air-Tite, New Construction Housing E750RICAT = 6" LED, Insulated Ceiling, Air-Tite, Remodel Housing

Halo LED retrofit

ML7E26RFK= 6" Retrofit Enclosure, Non-IC, E26 Screw base Interface ML7BXFK= 6" Retrofit Enclosure, Non-IC, BX Whip

Halo Shallow Housings 5-inch

H25ICAT = 5" Shallow, Insulated Ceiling, Air-Tite New Construction H25RICAT = 5" Shallow, Insulated Ceiling, Air-Tite Remodel

H25ICATNB= 5" Shallow, Insulated Ceiling, Air-Tite New Construction, No Socket Bracket

Halo Shallow Housings 6-inch

H27ICAT = 6" Shallow, Insulated Ceiling, Air-Tite New Construction H27RICAT = 6" Shallow, Insulated Ceiling, Air-Tite Remodel Housing

H27T= 6" Shallow, Non-IC, New Construction Housing **H27RT**= 6" Shallow, Non-IC, Remodel Housing

E27ICAT= 6" Shallow, Insulated Ceiling, Air-Tite New Construction **E27RICAT**= 6" Shallow, Insulated Ceiling, Air-Tite Remodel Housing

E27TAT = 6" Shallow, Non-IC, New Construction Housing

E27RTAT = 6" Shallow, Non-IC, Remodel Housing

Halo Standard Housings 5-inch

H5ICAT = 5" Insulated Ceiling, Air-Tite New Construction Housing
H5RICAT = 5" Insulated Ceiling, Air-Tite Remodel Housing
H5ICATNB= 5" Insulated Ceiling, Air-Tite New Construction Housing, No Socket Bracket

H5T= 5" Non-IC, New Construction Housing

H5RT= 5" Non-IC, Remodel Housing
H5TNB= 5" Non-IC, New Construction Housing, No Socket Bracket ESICAT = 5" Insulated Ceiling, Air-Tite New Construction Housing

ESRICAT = 5" Insulated Ceiling, Air-Tite Remodel Housing

ESICATNB= 5" Insulated Ceiling, Air-Tite New Construction Housing, No Socket Bracket

E5TAT= 5" Non-IC, New Construction Housing
E5RTAT= 5" Non-IC, Remodel Housing
E5TATNB= 5" Non-IC, New Construction Housing, No Socket Bracket

Halo Standard Housings 6-inch H7ICAT = 6" Insulated Ceiling, Air-Tite New Construction Housing H7RICAT = 6" Insulated Ceiling, Air-Tite Remodel Housing H7ICT= 6" Insulated Ceiling, New Construction Housing H7RICT= 6" Insulated Ceiling, Remodel Housing

H7ICATNB= 6" Insulated Ceiling, Air-Tite New Construction Housing, No Socket Bracket

 $\label{eq:hamman} \mbox{H7ICTNB} = 6" \mbox{ Insulated Ceiling, New Construction Housing, No Socket Bracket} \\ \mbox{H7T=} 6" \mbox{ Non-IC, New Construction Housing}$

H7RT= 6" Non-IC, Remodel Housing

H7TNB= 6" Non-IC, New Construction Housing, No Socket Bracket
H7TCP= 6" Non-IC, Chicago Plenum, New Construction/Remodel Housing

H7UICAT= 6" Insulated Ceiling, Universal, Air-Tite, New Construction Housing E7ICAT= 6" Insulated Ceiling, Air-Tite New Construction Housing

E7RICAT= 6" Insulated Ceiling, Air-Tite Remodel Housing

E7ICATNB= 6" Insulated Ceiling, Air-Tite New Construction Housing, No Socket Bracket

E7TAT = 6" Non-IC, New Construction Housing

E7RTAT = 6" Non-IC, Remodel Housing


E7TATNB= 6" Non-IC, New Construction Housing, No Socket Bracket


LA56 Series LED Retrofit is UL Classified for retrofit in the following 5"/6" recessed housings:

The LA56 Series LED light module - trim combination is UL Certified for use with any 5"/6" diameter recessed housing constructed of steel or aluminum with an internal volume that exceeds 107.9 in² in addition to those noted above.

Product Specifications





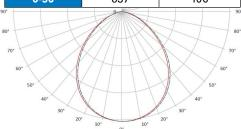


PRODUCT SPECIFICATIONS Lumens Watts 8.6 Lumens Per Watt (Efficacy) 74.4 Color Accuracy (CRI) 92 Light Color (CCT)



Photometric Data*

LA56069301EWH				
Luminair	637			
Input	8.7			
LER (LPW)		73.2		
Spacing Criteria	0-180	1.22		
	90-270	1.25		
Ontona	Diagonal	1.28		
Beam angl	95.4			
Field angle	146.4			
Zonal lumen	Lumens	% Lumens		
0-30	215	33.8		
0-40	344	54		
0-60 555		87.1		
0-00	333	0,		
0-90	637	100		



^{*} Tested in accordance with IES LM63. Field results may vary.