Project	Catalog #	Туре	
Prepared by	Notes	Date	



# **HALO**

# LT4 Selectable CCT - Baffle

4" All-Purpose LED Retrofit Module 600 Lumen Series

**Typical Applications** 

Residential

# Interactive Menu

- Order Information page 2
- Product Specifications page 3
- Energy Data page 3
- Photometric Data page 4
- Product Warranty

# **Product Certification**













Refer to ENERGY STAR® Certified Products List.
Can be used to comply with California Title 24 High Efficacy requirements
Certified to California Appliance Efficiency Database under JA8.

# **Product Features**





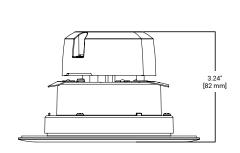


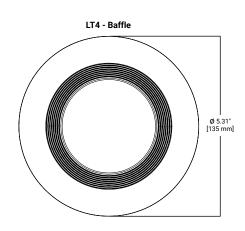


# **Top Product Features**

- Selectable CCT: 2700K, 3000K, 3500K or 3000K, 4000K, 5000K
- · Baffle trim
- Dimmable down to 10%
- · Retrofits into existing 4" housings
- Use with Halo 4" LED housings new construction and remodel
- · Wet location listed and "dead front"

# **Dimensional and Mounting Details**







# **Order Information**

# SAMPLE ORDER NUMBER: LT4069FS351EWHR

A complete luminaire consists of a housing and a LED integrated trim, order separately.

Module	Lumens	CRI/CCT	Driver	Finish	Packaging
Module	Lumens	CRI/CCT	Driver	Finish	Packaging
LT4 = 4-inch LED retrofit module, baffle trim	06 = 600 lumens (nominal)	<b>9FS23</b> = 90 CRI min, 2700K, 3000K, 3500K selectable CCT <b>9FS35</b> = 90 CRI min, 3000K, 4000K, 5000K selectable CCT	1E = 120V 60Hz, LE & TE phase cut 10% dimming	WH = Matte White flange	R = Recyclable 4-color unit carton

### Accessories

HE26LED = Replacement medium base (E26) screw base adapter (one included with unit)

# Housings

# **Halo Ultra-shallow LED Housings**

H245ICAT = 4" IC, airtight ultra-shallow new construction housing, LED, 120 - 277V H245RICAT = 4" IC, airtight ultra-shallow remodeler housing, LED, 120 - 277V

## **Halo LED Housings**

H995ICAT = 4" IC, airtight shallow new construction housing, LED, 120 - 277V

H995RICAT = 4" IC, airtight shallow remodeler housing, LED, 120 - 277V

H450FR2ICATD010 = 4" fire safe new construction housing for phase-cut and 0-10V LED retrofit modules, 120-277V

# **Halo Housings**

H99TAT = 4" non-IC, airtight shallow new construction housing, E26, 120V

H99RTAT = 4" non-IC, airtight shallow remodeler housing, E26, 120V

H99ICAT = 4" IC, airtight shallow new construction housing, E26, 120V

E4TATSB = 4" non-IC, airtight shallow new construction housing, adjustable socket bracket, E26, 120V

E4RTATSB = 4" non-IC, airtight shallow remodeler housing, adjustable socket bracket, E26, 120V

E4ICATSB = 4" non-IC, airtight shallow new construction housing, adjustable socket bracket, E26, 120V

LTA Series LED Retrofit is UL Classified for retrofit in the following 4" recessed housings:
The LT Series LED light module - trim combination is UL/cUL Listed or UL Classified for use with any 4" diameter recessed housing constructed of steel or aluminum with an internal volume that exceeds 62.3 in<sup>3</sup> in addition to those noted above.



# **Specification Features**

### Module

- LED module consists of LED array, optical assembly, driver and self-flanged trim
- · Baffle style trim
- Achieving L70 at 35,000 hours in IC and non-IC applications

### **Gaskets**

 Closed cell gasket achieves restrictive airflow requirements without additional caulking

### **LED Array**

- A plurality of low power LEDs provide a uniform source with high efficiency and long life
- Available in 90 CRI minimum, R9 greater than 50 and color accuracy within 4 SDCM provide color accuracy and uniformity
- Available in 3-color selectable CCT: choose 2700K, 3000K, 3500K or 3000K, 4000K, 5000K

## **Optical Assembly**

- Optical assembly provides wide distribution useful for general and task lighting
- Diffuse injection molded lens with contoured profile provides uniformity and a familiar lamp like appearance
- Meets ENERGY STAR® color angular uniformity requirements

### **Driver**

- Integral 120V 60 Hz constant current driver provides high efficiency operation
- Continuous, flicker-free dimming from 100% to 10% with select leading or trailing edge 120V phase cut dimmers – consult dimming guide for more information
- Consult dimmer manufacturer for compatibility and conditions of use
- Inline electrical quick connect and E26 adapter (provided) provides mains connection
- A separate ground wire and mounting hardware insures proper ground connection to housing

### Retention

- Heat treated friction blades hold module securely to the housing
- Push-n-Twist feature pulls housing tight to ceiling by rotating clockwise
- Friction blades swing out of position by rotating counter-clockwise from below the ceiling for service or replacement

### Trin

- One-piece smooth splay or step baffle and selfflanged trim ring provides lens regression and reduces light leaks
- Injection molded plastic construction is impact resistant and non-corrosive
- Non-conductive construction meets most local code 'dead front' requirements

## Compliance

- UL Certified for US and Canada for use with Halo housings, classified for use with other's housings, see instruction sheet for conditions of acceptability
- · Wet location listed
- · Air-tite per ASTM-E283
- Suitable for use in clothes closets when installed in accordance with the NEC 410.16 spacing requirements
- EMI/RFI emissions per FCC 47CFR Part 15 consumer limits
- · Contains no mercury or lead and RoHS compliant
- Photometric testing in accordance with IES
   I M79-08
- Lumen maintenance projections in accordance with IES LM-80-08 and TM-21-11
- Can be used for State of California Title 24 high efficacy luminaire compliance, reference the California Energy Commission Title 20 Appliance Efficiency Database for current listings
- ENERGY STAR® listed, reference database for current listings
- · Meets State of California voluntary lamp standards

## Warranty

 Five year limited warranty, consult website for details. www.cooperlighting.com/legal

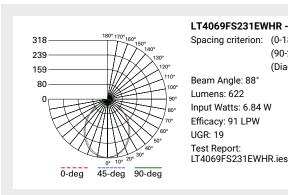
# **Energy Data**

Energy Data				
Lumens	600 Series			
Input Voltage	120V			
Input Current	0.06 (A)			
Input Power	6.97 (W)			
Efficiency	Up to 84 (LPW)			
Inrush 2 (A)				
THD: ≤ 17.2%				
PF: ≥ 0.960				
T Ambient -30 - +40°C				
Sound Rating ≤ 23dba				



# **Photometric Data**





### LT4069FS231EWHR - 2700K


Spacing criterion: (0-180) 1.13

(90-270) 1.13

(Diagonal) 1.21

Beam Angle: 88° Lumens: 622 Input Watts: 6.84 W Efficacy: 91 LPW UGR: 19 Test Report:

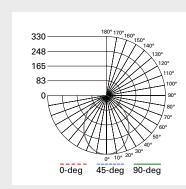
Zonal Lumen	Lumens	% Lumens
0-30	233	37.4
0-40	365	58.7
0-60	565	90.8
0-90	619	99.4



LT4 3CCT Baffle - 2700K / 3000K / 3500K						
сст	Watts	lumens	LPW	CRI		
2700K	7.2	605	83.8	92		
3000K	6.8	665	98.1	92		
3500K	7.1	655	92.4	93		

# LT4069FS231EWHR - 3000K





# LT4069FS351EWHR - 3000K

Spacing criterion: (0-180) 1.13

(90-270) 1.13

www.cooperlighting.com

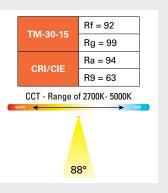
(Diagonal) 1.21 Beam Angle: 88°

Input Watts: 6.81 W Efficacy: 94.8 LPW UGR: 19

Lumens: 645

Test Report: LT4069FS351EWHR.ies

Zonal Lumen	Lumens	% Lumens
0-30	242	37.5
0-40	379	58.7
0-60	586	90.8
0-90	642	99.4



LT4 3CCT Baffle - 3000K / 4000K / 5000K					
CCT Watts I		lumens	LPW	CRI	
3000K	7.2	630	88.1	92	
4000K	6.8	680	99.4	93	
5000K	7.2	655	91.6	93	

# LT4069FS351EWHR - 3000K



