



LT4 4" LED Retrofit Downlight



- Up to 601lumens (5000K)
- Use to replace 60W PAR16 lamp
- 3000K Correlated Color Temperature (CCT)
- 90 CRI
- 7.5W 8.0W (per CCT), 120V
- · Halo matte white finish
- · Push-N-Twist universal installation clips pre-installed
- · Compatible with most 4" recessed housings
- · Includes Edison base adapter
- Dimmable to 10% with select dimmers
- · Damp and wet location listed (shower rated)
- · Rated for IC, ICAT and may be used in Non-IC housings
- AIR-TITE™ certified per ASTM-E283-04
- · Diffusing, regressed lens
- · Five-year limited warranty











air ##



Refer to ENERGY STAR® Certified Products List. Can be used to comply with California Title 24 High Efficacy requirements. Certified to California Appliance Efficiency Database under JA8.

Energy Data	
Lumens	600 Series
Input Voltage	120V
Input Current	0.069 (A)
Input Power	8.0 (W)
Efficiency	Up to 76 (LPW)
THD: ≤ 24%	
PF: ≥ 0.90	
T Ambient -30 - +40°C	
Sound Rating ≤ 23dba	

Module

LT460 = 4" integrated LED trim

Finish

WH = Matte White flange

Lumens

6 = 600 lumens (nominal)

CRI/CCT

930 = 90 CRI (minimum), 3000K CCT

Packaging

R = Recyclable 4-color unit carton

T20 Compliant

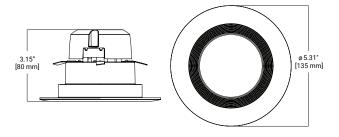
-CA = California

Accessories

HE26LED = Replacement medium base (E26) screw base adapter (one included with unit)

See page 16 for compatible housing information.







LT4 | LTSS4 4" LED SeleCCTable Retrofit Downlight



- Up to 601 lumens (5000K)
- Use to replace 60W PAR16 lamp
- 2700K, 3000K, 3500K or 3000K, 4000K, 5000K 3 CCT field select
- 90 CRI
- 7.5W 8.0W (per CCT), 120V
- · Halo matte white finish
- · Push-N-Twist universal installation clips pre-installed
- · Compatible with most 4" recessed housings
- · Includes Edison base adapter
- · Dimmable to 10% with select dimmers
- · Damp and wet location listed (shower rated)
- · Rated for IC, ICAT and may be used in Non-IC housings
- AIR-TITE™ certified per ASTM-E283-04
- Diffusing, regressed lens
- · Five-year limited warranty













Refer to ENERGY STAR® Certified Products List. Can be used to comply with California Title 24 High Efficacy requirements. Certified to California Appliance Efficiency Database under JA8.

Energy Data	
Lumens	600 Series
Input Voltage	120V
Input Current	0.06 (A)
Input Power	6.97 (W)
Efficiency	Up to 84 (LPW)
Inrush	2 (A)
THD: ≤ 17.2%	
PF: ≥ 0.960	
T Ambient -30 - +40°C	
Sound Rating ≤ 23dba	

Module

LT4 = 4-inch LED retrofit module, baffle trim

LTSS4 = 4-inch LED retrofit module, smooth splay

Lumens

06 = 600 lumens (nominal)

CRI/CCT

9FS23 = 90 CRI min, 2700K, 3000K, 3500K selectable CCT 9FS35 = 90 CRI min, 3000K, 4000K, 5000K selectable CCT

Driver

1E = 120V 60Hz, LE & TE phase cut 10% dimming

Finish

WH = Matte White flange (LT4) WHW = Matte White flange (LTSS4)

Packaging

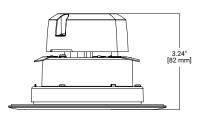
R = Recyclable 4-color unit carton

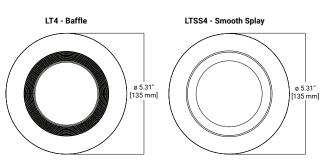
Accessories

HE26LED = Replacement medium base (E26) screw base adapter (one included with unit)

See page 16 for compatible housing information.









- Up to 630 lumens (5000K)
- Use to replace 60W PAR16 lamp
- 2700K, 3000K, 3500K, 4000K, 5000K CCT
- 90 CRI
- 8.6W (per CCT), 120V
- · Halo matte white finish
- Friction Blade mounting
- · Compatible with most 4" recessed housings
- · Includes Edison base adapter
- · Dimmable to 10% with select dimmers
- Damp and wet location listed (shower rated)
- · Rated for IC, ICAT and may be used in Non-IC housings
- AIR-TITE™ certified per ASTM-E283-04
- · Diffusing, regressed lens
- Five-year limited warranty













Refer to ENERGY STAR® Certified Products List. Can be used to comply with California Title 24 High Efficacy requirements. Certified to California Appliance Efficiency Database under JA8.

air
CVV AT TO

Energy Data	
Lumens	600 Series
Input Voltage	120V
Input Current	0.07 (A)
Input Power	8.6 (W)
Inrush	1.1 (A)
THD: ≤ 20%	
PF: ≥ 0.90	
T Ambient -30 - +40°C	
Sound Rating ≤ 22dba	

Module

LA4 = 4-Inch LED Adjustable Gimbal

Lumens

06 = 600 lumens (nominal)

CRI/CCT

927=90 CRI, 2700K

930=90 CRI, 3000K

935=90 CRI, 3500K

940=90 CRI, 4000K 950=90 CRI, 5000K

Driver

1E = 120V 60Hz, LE & TE phase cut 10% dimming

Finish

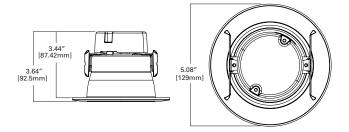
WH = Matte White flange

Accessories

HE26LED = Replacement medium base (E26) screw base adapter (one included with unit)

See page 16 for compatible housing information.







LT56 5"/6" LED Retrofit Downlight



- Up to 772 lumens (5000K)
- Use to replace 65W BR30 or 50W PAR30 lamp
- 3000K Correlated Color Temperature (CCT)
- 90 CRI
- 10.0W 10.4W (per CCT), 120V
- · Halo matte white finish
- · Torsion springs pre-installed
- · Compatible with most 5" and 6" recessed housings
- · Includes Edison base adapter
- · Dimmable to 10% with select dimmers
- · Damp and wet location listed (shower rated)
- · Rated for IC, ICAT and may be used in Non-IC housings
- AIR-TITE™ certified per ASTM-E283-04
- · Diffusing, regressed lens
- · Five-year limited warranty













Refer to ENERGY STAR® Certified Products List. Can be used to comply with California Title 24 High Efficacy requirements. Certified to California Appliance Efficiency Database under JA8.

Energy Data	
Lumens	600 Series
Input Voltage	120V
Input Current	0.089 (A)
Input Power	10.4 (W)
Efficiency	Up to 73 (LPW)
THD: ≤ 24%	
PF: ≥ 0.90	
T Ambient -30 - +40°C	
Sound Rating ≤ 23dba	

Module

LT560 = 5" and 6" integrated LED trim

Finish

WH = Matte White flange

Lumens

6 = 600 lumens (nominal) 9 = 900 lumens (nominal)

CRI/CCT

930 = 90 CRI (minimum), 3000K CCT

Packaging

R = Recyclable

T20 Compliant

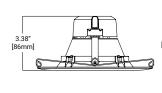
-CA = California

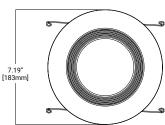
Accessories

HE26LED = Replacement medium base (E26) screw base adapter (one included with unit)

See page 17 for compatible housing information.









LT56 5"/6" High Lumen LED Retrofit Downlight



- Up to 1170 lumens (5000K)
- Use to replace 65W BR30 or 50W PAR30 lamp
- 2700K, 3000K, 3500K, 4000K, 5000K
 Correlated Color Temperature (CCT)
- 90 CRI
- 11.9W 12W (per CCT), 120V
- Halo matte white finish
- · Torsion springs pre-installed
- · Compatible with most 5" and 6" recessed housings
- · Includes Edison base adapter
- · Dimmable to 10% with select dimmers
- · Damp and wet location listed (shower rated)
- · Rated for IC, ICAT and may be used in Non-IC housings
- AIR-TITE™ certified per ASTM-E283-04
- · Diffusing, regressed lens
- · Five-year limited warranty













Refer to ENERGY STAR® Certified Products List. Can be used to comply with California Title 24 High Efficacy requirements. Certified to California Appliance Efficiency Database under JA8.

Energy Data		
Lumens	1200 Series @ 3000K	
Input Voltage	120V	
Input Current	0.089 (A)	
Input Power	11.9 (W)	
Efficiency	95.8 (LPW)	
THD: ≤ 20%		
PF: ≥ 0.90		
T Ambient -40 - +40°C		
Sound Rating ≤ 20dba		

Module

LT560 = 5" and 6" integrated LED trim

Finish

WH = Matte White flange

Lumens

12 = 1200 lumens (nominal)

CDI/CCT

927 = 90 CRI (minimum), 2700K CCT

930 = 90 CRI (minimum), 3000K CCT

935 = 90 CRI (minimum), 3500K CCT

940 = 90 CRI (minimum), 4000K CCT

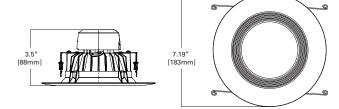
950 = 90 CRI (minimum), 5000K CCT

Accessories

HE26LED = Replacement medium base (E26) screw base adapter (one included with unit)

See page 17 for compatible housing information.









- · Up to 670 lumens
- · Use to replace 60W PAR16 lamp
- 2700K, 3000K, 3500K or 3000K, 4000K, 5000K 3 CCT field select
- 90 CRI
- 7.5W 8.0W (per CCT), 120V
- · Halo matte white finish
- Push-N-Twist universal installation clips pre-installed
- · Compatible with most 4" recessed housings
- · Includes Edison base adapter
- · Dimmable to 10% with select dimmers
- · Damp and wet location listed (shower rated)
- · Rated for IC, ICAT and may be used in Non-IC housings
- AIR-TITE™ certified per ASTM-E283-04
- · Diffusing, regressed lens
- · Five-year limited warranty













lefer to ENERGY STAR® Certified Products List. Can be used to	air 😫
omply with California Title 24 High Efficacy requirements. Certified	auz
c California Appliance Efficiency Database under JA8.	

Energy Data	
Lumens	600 Series
Input Voltage	120V
Input Current	0.06 (A)
Input Power	6.97 (W)
Efficiency	Up to 88 (LPW)
Inrush	2 (A)
THD: ≤ 17.2%	
PF: ≥ 0.960	
T Ambient -30 - +40°C	
Sound Rating ≤ 23dba	

Module

LT56 = 5-inch/6-inch LED retrofit module, baffle trim LTSS56 = 5-inch/6-inch LED retrofit module, smooth splay

Lumens

06 = 600 lumens (nominal)

CRI/CCT

9FS23 = 90 CRI min, 2700K, 3000K, 3500K selectable CCT 9FS35 = 90 CRI min, 3000K, 4000K, 5000K selectable CCT

Driver

1E = 120V 60Hz, LE & TE phase cut 10% dimming

Finish

WH = Matte White flange (LTS6) WHW = Matte White flange (LTSS56)

Packaging

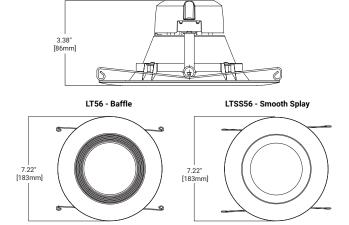
R = Recyclable 4-color unit carton

Accessories

HE26LED = Replacement medium base (E26) screw base adapter (one included with unit)

See page 17 for compatible housing information.







- Up to 630 lumens (5000K)
- · Use to replace 60W PAR16 lamp
- 2700K, 3000K, 3500K, 4000K, 5000K CCT
- 90 CRI
- 8.6W (per CCT), 120V
- · Halo matte white finish
- · Friction Blade mounting
- · Compatible with most 4" recessed housings
- · Includes Edison base adapter
- · Dimmable to 10% with select dimmers
- · Damp and wet location listed (shower rated)
- · Rated for IC, ICAT and may be used in Non-IC housings
- AIR-TITE™ certified per ASTM-E283-04
- · Diffusing, regressed lens
- · Five-year limited warranty













Refer to ENERGY STAR® Certified Products List. Can be used to comply with California Title 24 High Efficacy requirements. Certified to California Appliance Efficiency Database under JA8.



Energy Data	
Lumens	600 Series
Input Voltage	120V
Input Current	0.07 (A)
Input Power	8.6 (W)
Inrush	1.1 (A)
THD: ≤ 20%	
PF: ≥ 0.90	
T Ambient -30 - +40°C	
Sound Rating ≤ 22dba	

Module

LA56 = 5-Inch/6-Inch LED Adjustable Gimbal

Lumens

06 = 600 lumens (nominal)

CRI/CCT

927=90 CRI, 2700K

930=90 CRI, 3000K

935=90 CRI, 3500K

940=90 CRI, 4000K 950=90 CRI, 5000K

Driver

1E = 120V 60Hz, LE & TE phase cut 10% dimming

Finish

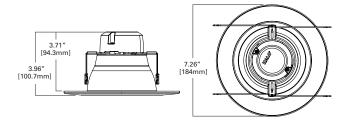
WH = Matte White flange

Accessories

HE26LED = Replacement medium base (E26) screw base adapter (one included with unit)

See page 17 for compatible housing information.







4" Housing Compatibility

LED module is rated for installation in the following 4" HAL0 $^\circ$, and other housings.

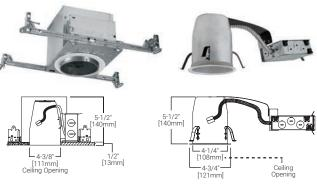
Halo LED	H995ICAT, H995RICAT, H245ICAT, H245RICAT, H450FR2ICATD010 (Non-screw base, high-efficacy code compliant)
Halo	H99ICAT, H99RTAT, H99TAT, E4ICATSB, E4TATSB, E4RTATSB
Other Brands	The LT and LA Series LED light module - trim combination is cULus Listed or UL Classified for use with any 4" diameter recessed housing constructed of steel or aluminum with an internal volume that exceeds 62.3 in ³ in addition to those noted above

H995ICAT

4" LED, IC, AIR-TITE, New Construction Housing


H995RICAT

4" LED, IC, AIR-TITE, Remodel Housing



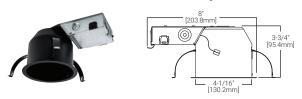
H245ICAT

4" LED, IC, AIR-TITE, Ultra Shallow New Construction Housing



H245RICAT

4" LED, IC, AIR-TITE, Ultra Shallow Remodel Housing



5"/6" Housing Compatibility

LED module is rated for installation in the following 5" and 6" HALO®, and other housings.

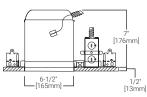
Halo 5" LED	H550ICAT, H550RICAT, H550FR2ICATD010 (Non-screw base, high-efficacy code compliant)
Halo 6" LED	H2750ICAT, H750ICAT, H750T, H750TCP, H750FR2ICAT, H750RICAT, H750RINTD010, H2750RICAT (Non-screw base, high-efficacy code compliant)
Halo 5"	H5T, H5TNB, H5RT, H5TM, H5ICAT, H5ICATNB, H5RICAT, H25ICAT, H25ICATNB E5ICAT, E5ICATNB, E5RICAT, E5TAT, E5TATNB, E5RTAT
Halo 6"	H7ICT, H7ICAT, H7T, H7ICATNB, H7ICTNB, H7TNB, H7UICAT, H7UICT, H7TCP, H7RICAT, H7RICT, H7RT, H27T, H27RT, H27ICAT, H27ICT, H27RICAT, H27RICT E27ICAT, E27RICAT, E27TAT, E27RTAT, E7ICAT, E7ICATNB, E7RICAT, E7TAT, E7TATNB, E7RTAT
Halo LED Retrofit	ML7BXRFK, ML7E26RFK
Other Brands*	The LT and LA Series LED light module - trim combination is cULus Listed or UL Classified for use with any 5"/6" diameter recessed housing constructed of steel or aluminum with an internal volume that exceeds 107.9 in ³ in addition to those noted above.

^{*}When using LT56 and LA56 for retrofit some housings will not have torsion spring receiver brackets -use Halo ML7RAB retrofit adapter band (order separately).

H750ICAT

6" LED, IC, AIR-TITE, Standard New Construction Housing

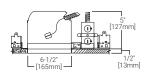




H2750ICAT

6" LED, IC, AIR-TITE, Shallow New Construction Housing

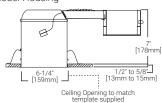




H750RICAT

6" LED, IC, AIR-TITE, Standard Remodel Housing





Cooper Lighting Solutions

1121 Highway 74 South Peachtree City, GA 30269 P: 770-486-4800 www.cooperlighting.com

Canada Sales 5925 McLaughlin Road Mississauga, Ontario L5R 1B8 P: 905-501-3000

F: 905-501-3172

Lighting Product Lines

Ametrix AtLite

Corelite

Ephesus

Fail-Safe

HALO

HALO Commercial

Invue

io

IRiS Lumark

Lumière

McGraw-Edison

Metalux

MWS

Neo-Ray

Portfolio

RSA

Shaper

Streetworks

Sure-Lites

Controls Product Lines

Greengate

Connected Lighting Systems

Fifth Light (Canada Only) HALO Home

WaveLinx

IoT Platform

Trellix





© 2021 Cooper Lighting Solutions All Rights Reserved Printed in USA Publication No. BR518114EN March 2020

Products, specifications and compliances are subject to change without notice.

Cooper Lighting Solutions is a registered trademark.

All other trademarks are property of their respective owners.

