Project	Catalog #	Туре	
Prepared by	Notes	Date	



# **HALO**

# LT56 Selectable CCT - Baffle

5"/6" All-Purpose LED Retrofit Module 600 Lumen Series

**Typical Applications** 

Residential

# Interactive Menu

- Order Information page 2
- Product Specifications page 3
- Energy Data page 3
- Photometric Data page 4
- Product Warranty

# **Product Certification**













Refer to ENERGY STAR® Certified Products List.
Can be used to comply with California Title 24 High Efficacy requirements.
Certified to California Appliance Efficiency Database under JA8.

## **Product Features**





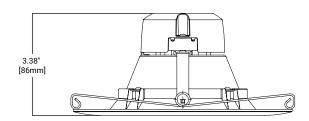


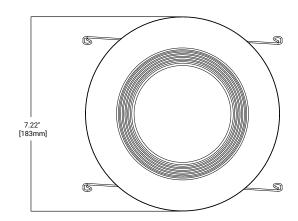


# **Top Product Features**

- Selectable CCT: 2700K, 3000K, 3500K or 3000K, 4000K, 5000K
- · Baffle trim
- Dimmable down to 10%
- Retrofits into existing 5" or 6" housings
- Use with Halo 5" or 6" LED housings new construction and remodel
- · Wet location listed and "dead front"

# **Dimensional and Mounting Details**







### Order Information

#### SAMPLE ORDER NUMBER: LT56069FS351EWHR

A complete luminaire consists of a housing and a LED integrated trim, order separately.

Module	Lumens	CRI/CCT	Driver	Finish	Packaging
Module	Lumens	CRI/CCT	Driver	Finish	Packaging
LT56 = 5/6-inch LED retrofit module, baffle trim	06 = 600 lumens (nominal)	<b>9FS23</b> = 90 CRI min, 2700K, 3000K, 3500K selectable CCT <b>9FS35</b> = 90 CRI min, 3000K, 4000K, 5000K selectable CCT	1E = 120V 60Hz, LE & TE phase cut 10% dimming	WH = Matte White flange	R = Recyclable 4-color unit carton

#### Accessories

HE26LED = Replacement medium base (E26) screw base adapter (one included with unit)

#### **Housings**

H550ICAT = 5" LED, Insulated Ceiling, Air-Tite, New Construction Housing H550RICAT = 5" LED, Insulated Ceiling, Air-Tite, Remodel Housing E550ICAT = 5" LED, Insulated Ceiling, Air-Tite, New Construction Housing E550RICAT = 5" LED, Insulated Ceiling, Air-Tite, Remodel Housing

H550FR2ICATD010 = 6" IC, airtight, 2 hour fire rated, new construction housing, LED, 120 - 277V

#### Halo LED 6-inch

H750ICAT = 6" LED, Insulated Ceiling, Air-Tite, New Construction Housing H750RICAT = 6" LED, Insulated Ceiling, Air-Tite, Remodel Housing H750T = 6" LED, Non-IC, Air-Tite, New Construction Housing

H750TCP = 6" LED, Non-IC, New Construction/Remodel Chicago Plenum Housing

H2750ICAT = 6" LED, Shallow, Insulated Ceiling, Air-Tite, New Construction (use with 691X, 694X, 696X trims only)

H2750RICAT = 6" LED, Shallow, Insulated Ceiling, Air-Tite, Remodel (use with 691X, 694X, 696X trims only)

E750ICAT = 6" LED, Insulated Ceiling, Air-Tite, New Construction Housing

E750RICAT = 6" LED, Insulated Ceiling, Air-Tite, Remodel Housing
H750FR2ICAT = 6" IC, airtight, 2 hour fire rated, new construction housing, LED, 120 - 277V

#### Halo LED retrofit

ML7E26RFK = 6" Retrofit Enclosure, Non-IC, E26 Screw base Interface

ML7BXFK = 6" Retrofit Enclosure, Non-IC, BX Whip

#### **Halo Shallow Housings 5-inch**

H25ICAT = 5" Shallow, Insulated Ceiling, Air-Tite New Construction **H25RICAT =** 5" Shallow, Insulated Ceiling, Air-Tite Remodel

H25ICATNB = 5" Shallow, Insulated Ceiling, Air-Tite New Construction, No Socket Bracket

#### **Halo Shallow Housings 6-inch**

H27ICAT = 6" Shallow, Insulated Ceiling, Air-Tite New Construction H27RICAT = 6" Shallow, Insulated Ceiling, Air-Tite Remodel Housing

H27T = 6" Shallow, Non-IC, New Construction Housing

H27RT = 6" Shallow, Non-IC, Remodel Housing

E27ICAT = 6" Shallow, Insulated Ceiling, Air-Tite New Construction E27RICAT = 6" Shallow, Insulated Ceiling, Air-Tite Remodel Housing

E27TAT = 6" Shallow, Non-IC, New Construction Housing

E27RTAT = 6" Shallow, Non-IC, Remodel Housing

#### **Halo Standard Housings 5-inch**

H5ICAT = 5" Insulated Ceiling, Air-Tite New Construction Housing

H5RICAT = 5" Insulated Ceiling, Air-Tite Remodel Housing

H5ICATNB = 5" Insulated Ceiling, Air-Tite New Construction Housing, No Socket Bracket

H5T = 5" Non-IC, New Construction Housing

H5RT = 5" Non-IC, Remodel Housing

H5TNB = 5" Non-IC, New Construction Housing, No Socket Bracket

E5ICAT = 5" Insulated Ceiling, Air-Tite New Construction Housing

ESRICAT = 5" Insulated Ceiling, Air-Tite Remodel Housing

ESICATNB = 5" Insulated Ceiling, Air-Tite New Construction Housing, No Socket Bracket

E5TAT = 5" Non-IC, New Construction Housing E5RTAT = 5" Non-IC, Remodel Housing

E5TATNB = 5" Non-IC, New Construction Housing, No Socket Bracket

#### Halo Standard Housings 6-inch

H7ICAT = 6" Insulated Ceiling, Air-Tite New Construction Housing

H7RICAT = 6" Insulated Ceiling, Air-Tite Remodel Housing H7ICT = 6" Insulated Ceiling, New Construction Housing

H7RICT = 6" Insulated Ceiling, Remodel Housing

H7ICATNB = 6" Insulated Ceiling, Air-Tite New Construction Housing, No Socket Bracket

H7ICTNB = 6" Insulated Ceiling, New Construction Housing, No Socket Bracket

H7T = 6" Non-IC, New Construction Housing

H7RT = 6" Non-IC, Remodel Housing

H7TNB = 6" Non-IC, New Construction Housing, No Socket Bracket

H7TCP = 6" Non-IC, Chicago Plenum, New Construction/Remodel Housing

H7UICAT = 6" Insulated Ceiling, Universal, Air-Tite, New Construction Housing

E7ICAT = 6" Insulated Ceiling, Air-Tite New Construction Housing

E7RICAT = 6" Insulated Ceiling, Air-Tite Remodel Housing

E7ICATNB = 6" Insulated Ceiling, Air-Tite New Construction Housing, No Socket Bracket

E7TAT = 6" Non-IC, New Construction Housing E7RTAT = 6" Non-IC, Remodel Housing

E7TATNB = 6" Non-IC, New Construction Housing, No Socket Bracket

Notes

#### LT56 Series LED Retrofit is UL Classified for retrofit in the following 5/6" recessed housings:

The LT Series LED light module - trim combination is cULus Listed or UL Classified for use with any 5"/6" diameter recessed housing constructed of steel or aluminum with an internal volume that exceeds 107.9 in3 in addition to those noted above



## **Specification Features**

#### Module

- LED module consists of LED array, optical assembly, driver and self-flanged trim
- · Baffle style trim
- Achieving L70 at 35,000 hours in IC and non-IC applications

#### **Gaskets**

 Closed cell gasket achieves restrictive airflow requirements without additional caulking

#### **LED Array**

- A plurality of low power LEDs provide a uniform source with high efficiency and long life
- Available in 90 CRI minimum, R9 greater than 50 and color accuracy within 4 SDCM provide color accuracy and uniformity
- Available in 3-color selectable CCT: choose 2700K, 3000K, 3500K or 3000K, 4000K, 5000K

#### **Optical Assembly**

- Optical assembly provides wide distribution useful for general and task lighting
- Diffuse injection molded lens with contoured profile provides uniformity and a familiar lamp like appearance
- Meets ENERGY STAR® color angular uniformity requirements

#### **Driver**

- Integral 120V 60 Hz constant current driver provides high efficiency operation
- Continuous, flicker-free dimming from 100% to 10% with select leading or trailing edge 120V phase cut dimmers – consult dimming guide for more information
- Consult dimmer manufacturer for compatibility and conditions of use
- Inline electrical quick connect and E26 adapter (provided) provides mains connection
- A separate ground wire and mounting hardware insures proper ground connection to housing

#### Retention

- Heat treated friction blades hold module securely to the housing
- Torsion springs are pre-installed and adjust to fit 5" and 6" compatible housings

#### Trin

- One-piece smooth splay or step baffle and selfflanged trim ring provides lens regression and reduces light leaks
- Injection molded plastic construction is impact resistant and non-corrosive
- Non-conductive construction meets most local code 'dead front' requirements

#### Compliance

- UL Certified for US and Canada for use with Halo housings, classified for use with other's housings, see instruction sheet for conditions of acceptability
- · Wet location listed
- Air-tite per ASTM-E283
- Suitable for use in clothes closets when installed in accordance with the NEC 410.16 spacing requirements
- EMI/RFI emissions per FCC 47CFR Part 15 consumer limits
- · Contains no mercury or lead and RoHS compliant
- Photometric testing in accordance with IES
   I M79-08
- Lumen maintenance projections in accordance with IES LM-80-08 and TM-21-11
- Can be used for State of California Title 24 high efficacy luminaire compliance, reference the California Energy Commission Title 20 Appliance Efficiency Database for current listings
- ENERGY STAR® listed, reference database for current listings
- Meets State of California voluntary lamp standards

#### Warranty

 Five year limited warranty, consult website for details. www.cooperlighting.com/legal

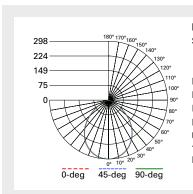
# **Energy Data**

Energy Data				
Lumens	600 Series			
Input Voltage	120V			
Input Current 0.06 (A)				
Input Power 6.97 (W)				
Efficiency Up to 88 (LP\				
Inrush 2 (A)				
THD: ≤ 17.2%				
PF: ≥ 0.960				
T Ambient -30 - +40°C				
Sound Rating ≤ 23dba				



## **Photometric Data**





#### LT56069FS231EWHR - 2700K

Spacing criterion: (0-180) 1.18


(90-270) 1.18

(Diagonal) 1.25

Beam Angle: 92° Lumens: 623 Input Watts: 6.75 W Efficacy: 92.2 LPW UGR: 17

Test Report: LT56069FS231EWHR.ies

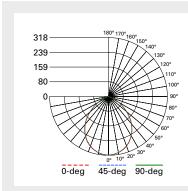
Zonal Lumen	Lumens	% Lumens
0-30	225	36.1
0-40	356	57.3
0-60	560	90
0-90	619	99.4



LT56 3CCT Baffle - 2700K / 3000K / 3500K					
сст	Watts	lumens	LPW	CRI	
2700K	7.1	615	86.6	92	
3000K	6.8	670	98.5	92	
3500K	7.2	660	91.7	91	

### LT56069FS231EWHR - 3000K





# LT56069FS351EWHR - 3000K

Spacing criterion: (0-180) 1.18

(90-270) 1.18

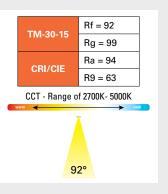
(Diagonal) 1.25

Beam Angle: 92° Lumens: 662 Input Watts: 6.89 W Efficacy: 96.1 LPW

UGR: 17

Test Report: LT56069FS351EWHR.ies

Zonal Lumen	Lumens	% Lumens
0-30	237	35.8
0-40	377	56.9
0-60	594	89.7
0-90	658	99.4



LT56 3CCT Baffle - 3000K / 4000K / 5000K					
ССТ	Watts	lumens	LPW	CRI	
3000K	7.1	645	90.8	92	
4000K	6.8	690	101.5	93	
5000K	7.2	665	92.4	93	

#### LT56069FS351EWHR - 3000K

